


Chain Conveyor



SELECTION CHART

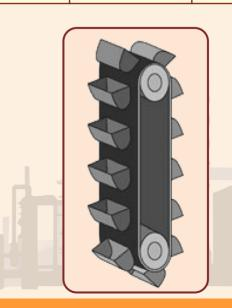
Model	Capacity M3/Hr	TPH for wheat B.D. 0.76T/M3
VCC 150	2 -15	2 -12
VCC 200	53	40
VCC 250	79	60
VCC 300	131	100
VCC 350	170	130
VCC 400	230	160
VCC 500	330	170 -250

Bucket elevator



SELECTION CHART

Model	Capacity M3/Hr	TPH for wheat B.D. 0.76T/M3
VBE-100	3.95	3.0
VBE-125	8.55	6.5
VBE-150	20	15.0
VBE-200	39.5	30.0
VBE-250	75	57.0
VBE-300	131	100.0
VBE-375	197	150.0
VBE-450	360	260.0



Screw Conveyor



SELECTION CHART


Model	Normal Speed rpm	Capacity in TPH for wheat B.D.O. 0.75/M2
VSC 150	50 - 80	2.8
VSC 200	50 - 80	6.7
VSC 250	50 - 80	13.2
VSC 300	50 - 80	24
VSC 350	50 - 80	36
VSC 400	50 - 80	54
VSC 500	50 - 80	100







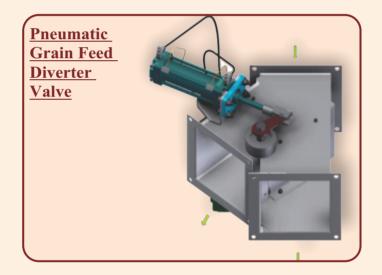
GRAIN FEED CONTROLER & GRAIN DIVARTER



Manual Grain Feed Controller



Pneumatic Grain Feed Controller



Slat Convoyer






Roller Conveyor



Pre - Cleaner






Floor Sifter



Classifier



Hammer Mill

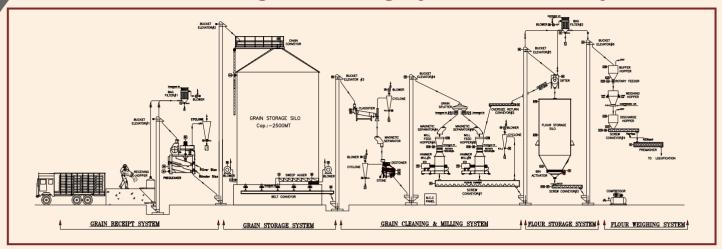


Pellet Mill




Projects

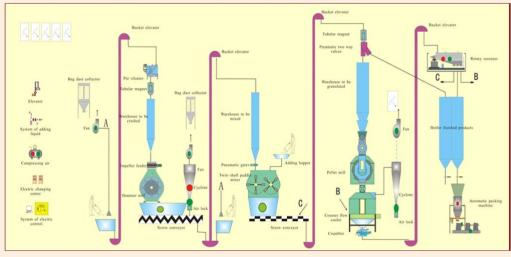
Grain Cleaning and Milling Sytem for Distillery



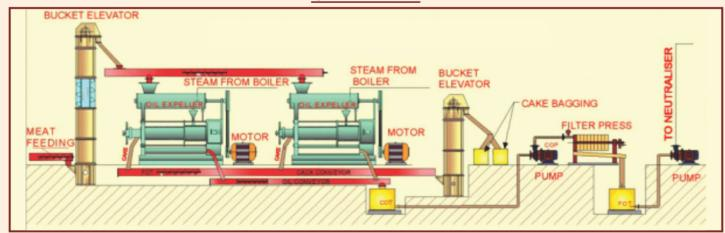
Cattle Feed Plant



Poultry Feed Plant



Oil Mill Plant



VERTEX INDUSTRIES

Work:

Gate No.75/1, Near Bsnl tower, Chakan-Ambethan Road, Chakan, Tal. Khed, Dist. Pune, Maharashtra, India pin - 410501

Office:

A10, Shivam Residency, Chakan-Ambethan Road, Chakan, Tal. Khed, Dist. Pune, Maharashtra, India Pin 410501

Contact:

9604255617 / 9766709005 **E-mail** : <u>info@vertexind.in</u> **Web** : <u>www.vertexind.in</u>